Oregon achieves . . . together!

OREGON AT-A-GLANCE DISTRICT PROFILE Riverdale SD 51J

SUPERINTENDENT: Jeff Harding | 11733 SW Breyman Ave, Portland 97219 | 503-262-4840



Students We Serve



DEMOGRAPHICS	
American Indian/Alaska Native	
Students	<1%
Teachers	0%
Asian	
Students	4%
Teachers	0%
Black/African American	
Students	<1%
Teachers	0%
Hispanic/Latino	
Students	6%
Teachers	2%
Multiracial	
Students	9%
Teachers	7%
Native Hawaiian/Pacific Islande	r
Students	<1%
Teachers	0%
White	
Students	80%
Teachers	91%
* Ever English	9 Languages

Learners

Disabilities



Spoken

*

Students with

Mobile Students

Free/ Reduced Price Lunch

*<10 students or data unavailable

Special Note

The At-A-Glance School and District profiles tell a story about Oregon's schools and districts. The story is harder to tell this year as the COVID-19 pandemic significantly impacted our schools and the data we collect. As a result, statewide assessment and attendance data cannot be compared to prior years and are not shown here. We have included links to our website where you can view the 2020-21 statewide assessment and attendance data and read a detailed description of how these data were impacted. We're thankful for your partnership as we focus on care, connection and the creation of safe, inclusive and supportive learning environments.

Start Strong

Grades K-2 **REGULAR ATTENDERS**

Students who attended more than 90% of their enrolled school days.

For 2020-21 Regular Attenders data please visit:

www.oregon.gov/ode/schools-anddistricts/reportcards/reportcards/Pag es/Regular-Attenders-2021.aspx

Grade 3 **ENGLISH LANGUAGE ARTS**

Students meeting state grade-level expectations.

For 2020-21 English Language Arts data please visit:

www.oregon.gov/ode/schools-anddistricts/reportcards/reportcards/Pag es/Statewide-Assessment-Results-2021.aspx

High School Success

Grade 8 **MATHEMATICS**

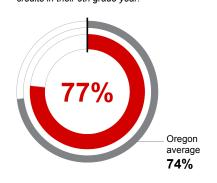
Students meeting state grade-level expectations.

For 2020-21 Mathematics data please visit:

www.oregon.gov/ode/schools-anddistricts/reportcards/reportcards/Pag es/Statewide-Assessment-Results-2021.aspx

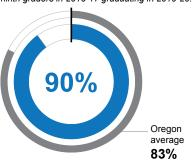
Grade 9 ON-TRACK TO GRADUATE

Students earning one-quarter of graduation credits in their 9th grade year.



Grade 12 **ON-TIME GRADUATION**

Students earning a diploma within four years. Cohort includes students who were first-time ninth graders in 2016-17 graduating in 2019-20.



District Goals

The Riverdale School District's simple but powerful goal is to produce students who know how to use their minds well.

Riverdale Grade School fosters a love of language and develops voracious readers through an instructional focus and exciting activities that encourage students to read voluminous amounts of material across a wide variety of genres.

The college-going culture at Riverdale High School begins freshman year. An Honors Curriculum is available within each core class section, challenging those who want it, yet not isolating students from each other.

State Goals

The Oregon Department of Education is partnering with school districts and local communities to ensure a 90% on-time, four year graduation rate by 2025. To progress toward this goal, the state will prioritize efforts to improve attendance, provide a wellrounded education, invest in implementing culturally responsive practices, and promote continuous improvement to close opportunity and achievement gaps for historically and currently underserved students.



OREGON AT-A-GLANCE DISTRICT PROFILE CONTINUED

Riverdale SD 51J

Outcomes

2020-21

Oregon achieves . . . together!

Our Staff (rounded FTE)



Administrators



Teachers



Educational assistants



Counselors



Librarians



Psychologists



with more than 3 years


Grades K-2 **REGULAR ATTENDERS**

American Indian/Alaska Native Asian Black/African American Hispanic/Latino Multiracial Native Hawaiian/Pacific Islander White Free/Reduced Price Lunch Ever English Learner Students with Disabilities Migrant Homeless Talented and Gifted Female Male Non-Binary

Grade 8 **MATHEMATICS**

MATTEMATIO	
American Indian/Alaska Native	
Asian	
Black/African American	
Hispanic/Latino	
Multiracial	
Native Hawaiian/Pacific Islander	
White	
Free/Reduced Price Lunch	
Ever English Learner	
Students with Disabilities	
Migrant	
Homeless	
Talented and Gifted	
Female	
Male	
Non-Binary	

Grade 3 **ENGLISH LANGUAGE ARTS**



Grade 9 **ON-TRACK TO GRADUATE**

<10 students or data unavailable 81% <10 students or data unavailable 82% 72% <10 students or data unavailable

Grade 12 **ON-TIME GRADUATION**

<10 students or data unavailable 89% <10 students or data unavailable 89% 91%

Coming in 2022-23